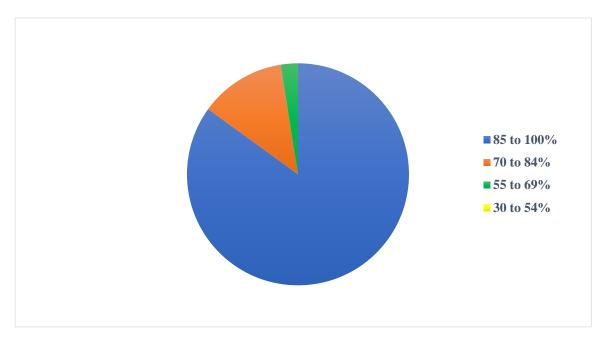
Student Satisfaction Survey 2018-19

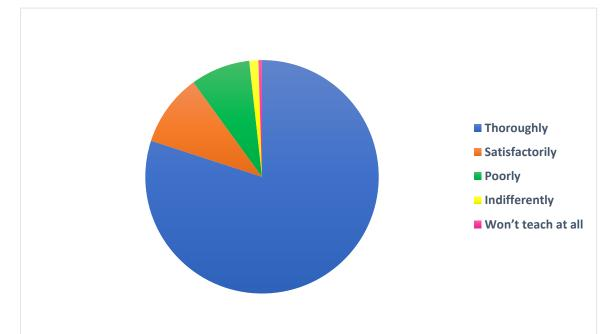
1. How much of the syllabus was covered in the class during a semester?

	No. of
	students
85 to 100%	340
70 to 84%	50
55 to 69%	10
30 to 54%	0
below 30%	0



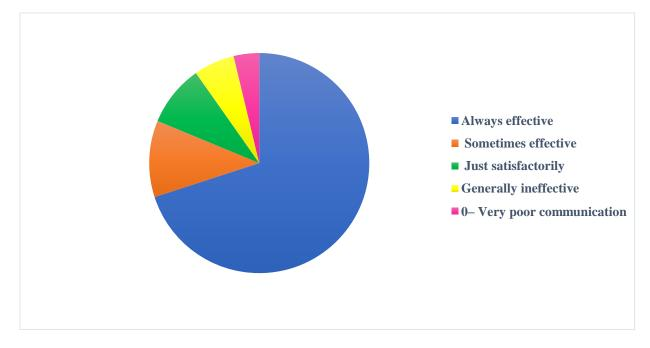
2. How well did the teachers prepare for the classes?

Thoroughly	320
Satisfactorily	40
Poorly	33
Indifferently	5
Won't teach at all	2



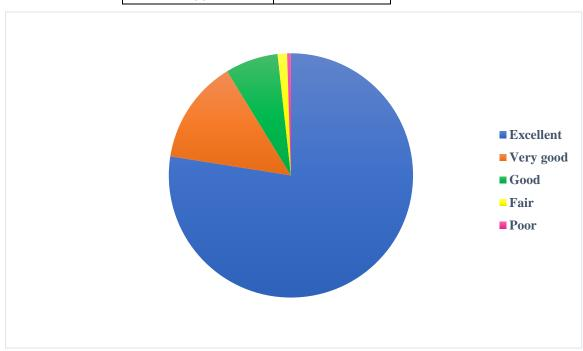
3. How well were the teachers able to communicate?

Always effective	280
Sometimes effective	45
Just satisfactorily	36
Generally ineffective	24
Very poor communication	15



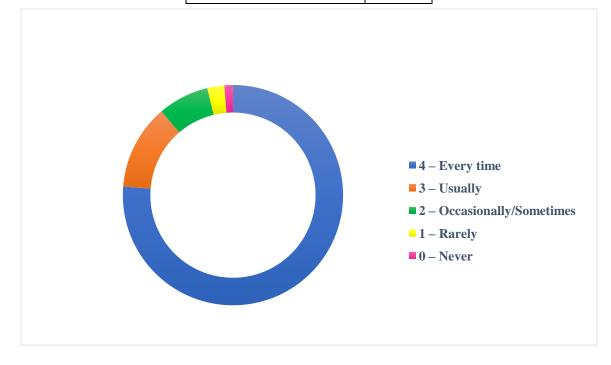
4. The teacher's approach to teaching can best be described as

Excellent	310
Very good	55
Good	28
Fair	5
Poor	2



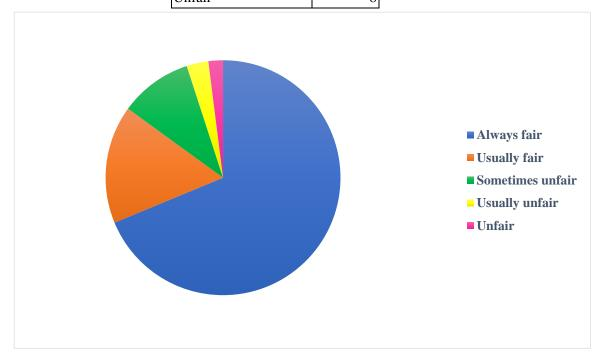
5. How accessible are the teaching faculty?

4 – Every time	305
3 – Usually	50
2 – Occasionally/Sometimes	30
1 – Rarely	10
0 – Never	5



6. Fairness of the internal evaluation process by the teachers.

Always fair	275
Usually fair	65
Sometimes unfair	40
Usually unfair	12
Unfair	8



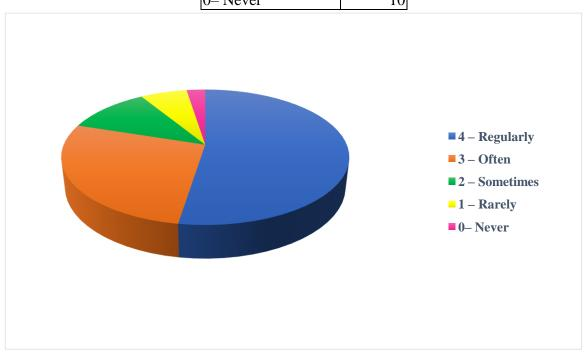
7. How you grade the internal exam system

4– Excellent	320
3 – Very good	52
2 – Good	28
1 – Fair	7
0–Poor	3



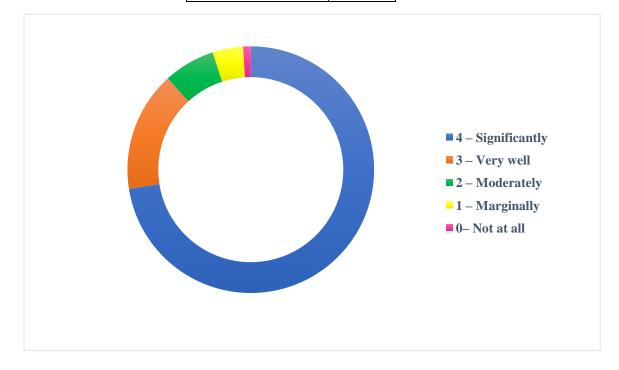
8. The institute takes active interest in promoting internship, field visit opportunities for students.

4 – Regularly	210
3 – Often	110
2 – Sometimes	45
1 – Rarely	25
0– Never	10



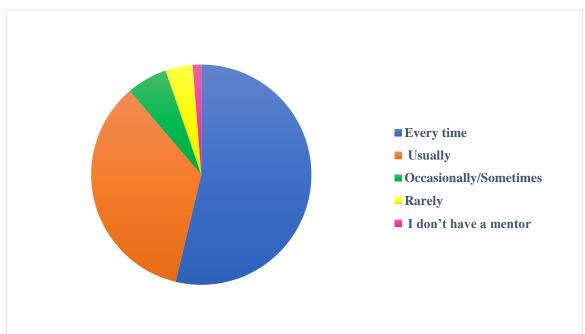
9. The teaching and mentoring process in your institution facilitates you in cognitive, social and emotional growth.

4 – Significantly	290
3 – Very well	63
2 – Moderately	27
1 – Marginally	16
0– Not at all	4



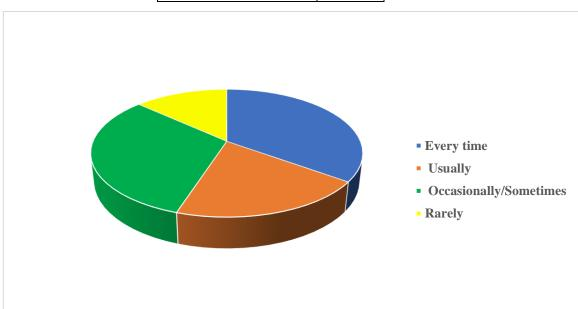
10. Your mentor does a necessary follow-up with an assigned task to you.

Every time	215
Usually	140
Occasionally/Sometimes	24
Rarely	16
I don't have a mentor	5



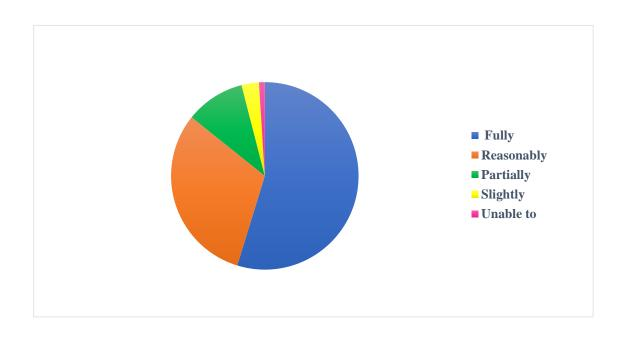
11. The teachers illustrate the concepts through examples and applications.

Every time	140
Usually	80
Occasionally/Sometimes	127
Rarely	53



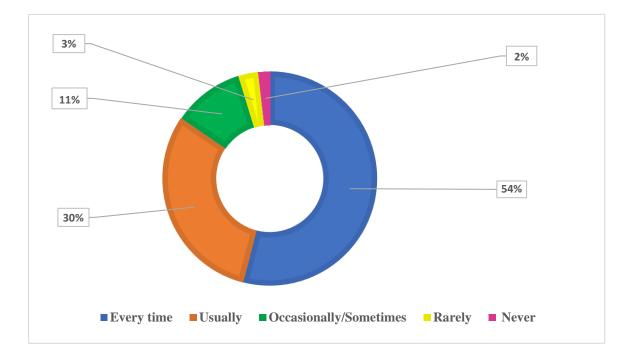
12. The teachers identify your strengths and encourage you with providing right level of the challenges.

Fully	219
Reasonably	124
Partially	41
Slightly	12
Unable to	4



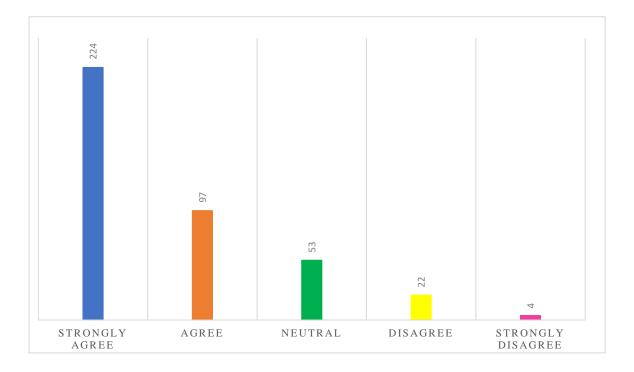
13. Teachers are able to identify your weaknesses and help you to overcome them.

Every time	216
Usually	122
Occasionally/Sometimes	43
Rarely	12
Never	7



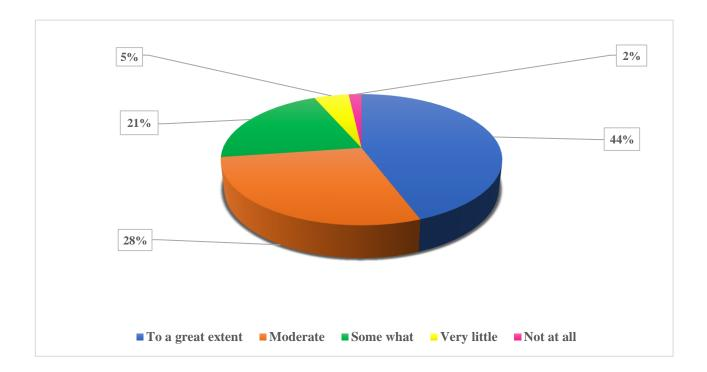
14. The institution makes effort to engage students in the monitoring, review and continuous quality improvement of the teaching learning process.

Strongly agree	224
Agree	97
Neutral	53
Disagree	22
Strongly	4
disagree	



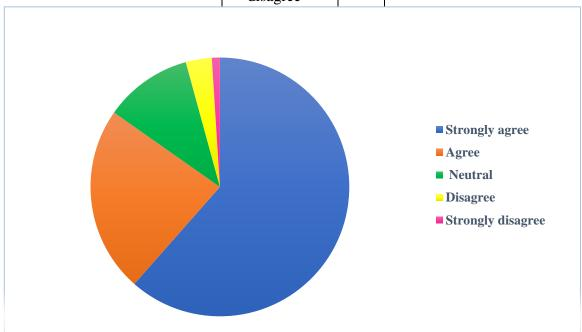
15. The institute/ teachers use student centric methods, such as experiential learning, participative learning and problem solving methodologies for enhancing learning experiences.

To a	great	177
exten	ıt	
Moderate	e	114
Some wh	nat	83
Very littl	le	19
Not at al	1	7



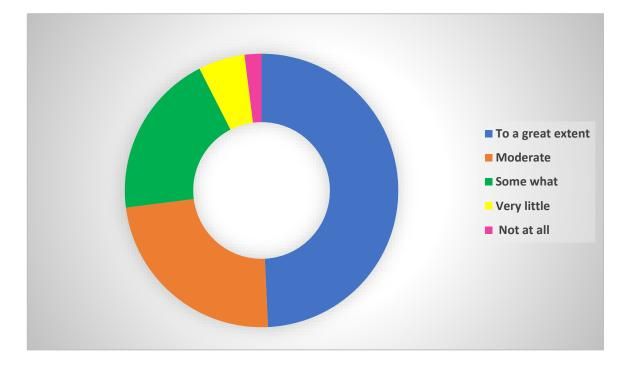
16. Teachers encourage you to participate in extracurricular activities.

Strongly agree	246
Agree	93
Neutral	44
Disagree	13
Strongly	4
disagree	



17. Efforts are made by the institute/ teachers to inculcate soft skills, life skills and employability skills to make you ready for the world of work.

To a great extent	197
Moderate	95
Some what	78
Very little	22
Not at all	8



18. The overall quality of teaching-learning process in your institute is very good.

Strongly agree	205
Agree	134
Neutral	46
Disagree	12
Strongly disagree	3

